# ELLA





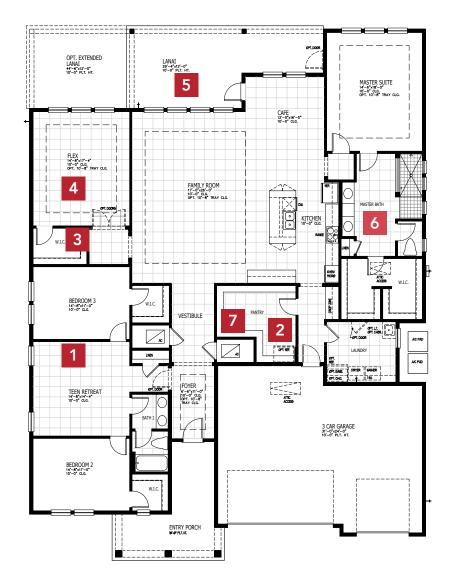




**ELLA CRAFTSMAN** 

# ELLA COASTAL

## MAIN FLOOR PLAN



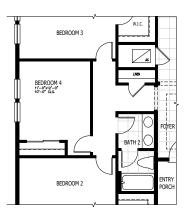
3 - 6 BEDROOMS	2 - 5 BATHROOMS
3 CAR GARAGE	3,164 - 4,119 SQUARE FEET

In the interest of continuous product improvements and to meet changing market conditions, MasterCraft Builder Group reserves the right to modify floor plans, exterior elevations, specifications, features, prices and product types without prior notice or obligation. Some features may vary from plan to plan. All plans, elevation renderings, and artist's conceptions are not necessarily to scale. All square footages are approximate. Window size, type and location may vary with each elevation. 06/23/2023

# ELLA FLOOR PLAN OPTIONS

#### BEDROOM

1



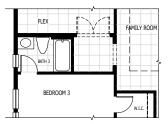
## 2 POCKET OFFICE



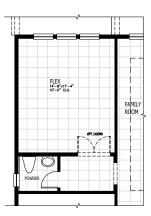
#### BATHROOM 3

3

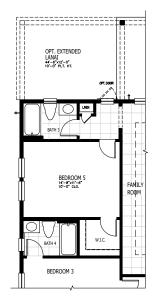
4



#### **3** POWDER BATHROOM



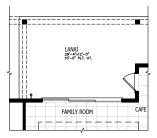
4 BEDROOM 5 & BATHROOM 3 & 4







5 LANAI SLIDING DOOR



## 6 FREESTANDING TU



# ELLA BONUS & OTHER ELEVATIONS





QUALITY MEETS INNOVATION

MasterCraftBuilderGroup.com

